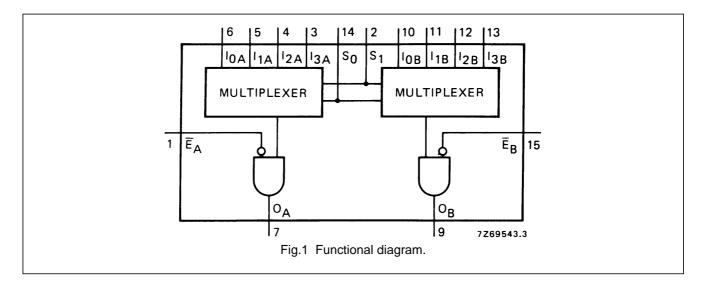
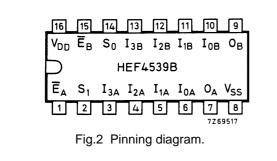
Dual 4-input multiplexer

HEF4539B MSI

DESCRIPTION

The HEF4539B is a dual 4-input multiplexer with common select logic. Each multiplexer has four multiplexer inputs (I_0 and I_3), an active LOW enable input (\overline{E}) and a multiplexer output (O). When HIGH, \overline{E} forces O of the respective multiplexer LOW, independent of the select inputs (S₀ to S₁) and I₀ to I₃. When \overline{E} is LOW, S₀ and S₁ determine which multiplexer input (I₀ to I₃) on each of the multiplexers is routed to the respective multiplexer output (O).





PINNING

 $\begin{array}{ll} I_{0A},\ I_{1A},\ I_{2A},\ I_{3A} & \quad \text{multiplexer inputs} \\ I_{0B},\ I_{1B},\ I_{2B},\ I_{3B} & \quad \text{multiplexer inputs} \\ S_0,\ S_1 & \quad \text{select inputs} \end{array}$

 $\overline{\mathsf{E}}_\mathsf{A}, \overline{\mathsf{E}}_\mathsf{B}$ enable inputs (active LOW)

O_A, O_B multiplexer outputs

FAMILY DATA, I_{DD} LIMITS category MSI

See Family Specifications

HEF4539BP(N): 16-lead DIL; plastic

(SOT38-1)

HEF4539BD(F): 16-lead DIL; ceramic (cerdip)

(SOT74)

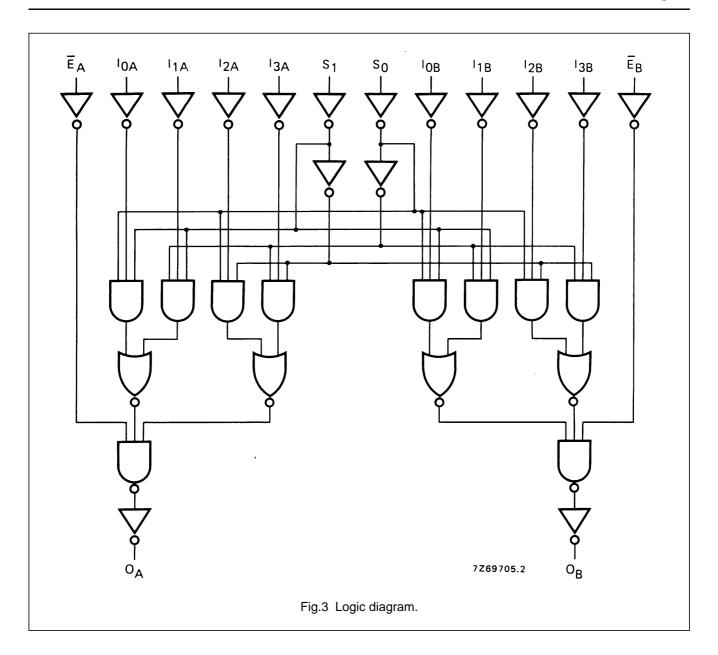
HEF4539BT(D): 16-lead SO; plastic

(SOT109-1)

(): Package Designator North America

Dual 4-input multiplexer

HEF4539B MSI



FUNCTION TABLE

INPUTS			OUTPUT
S ₀	S ₁	Ēn	On
Х	Х	Н	L
L	L	L	I ₀
Н	L	L	I ₁
L	Н	L	l ₂
Н	Н	L	l ₃

Notes

H = HIGH state (the more positive voltage)
L = LOW state (the less positive voltage)
X = state is immaterial